### MA4EXP190H1-1277T



# Silicon Double Balanced HMIC Mixer 1700 - 2200 MHz

Rev. V4

#### **Features**

- + 33 dBm Typical Input IP3
- 8. 3 dB Typical Conversion Loss
- + 17 to + 19 dBm LO Drive
- · Fully Balanced Passive Mixer
- NO External Matching Required
- Low Cost Miniature Plastic MLP Package
- RoHS\* Compliant with 260 °C. Reflow Capability
- 100% MATTE Tin Plating

### **Description and Applications**

M/A-COM's MA4EXP190H1-1277T is a silicon monolithic 1700-2200 MHz, high barrier, double balanced mixer in a low cost, miniature surface mount FQFP-N 3mm Square, 16 lead plastic package. The die uses M/A-COM's unique HMIC silicon/glass process to realize low loss passive elements while retaining the advantages of high barrier silicon schottky barrier diodes to produce a compact device.


These mixers are well suited for GSM, DCS, PCS, CDMA and UMTS base station applications where small size and high performance are required. Typical applications include frequency conversion, modulation, and demodulation in wireless receivers and transmitters.

### **Absolute Maximum Ratings <sup>1,2</sup>**

Parameter	Maximum Ratings		
Operating Temperature	-40 °C to +85 °C		
Storage Temperature	-65 °C to +150 °C		
Incident LO Power	+20 dBm C.W.		
Incident RF Power	+20 dBm C.W.		
Soldering Temperature	+260 °C		

- 1. Exceeding these limits may cause permanent damage.
- Please refer to application note M538 for surface mounting instructions.

## MLP 3mm Package (Circuit Side View)



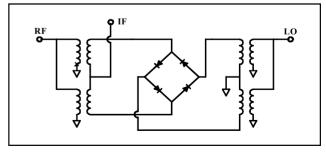
#### **PIN Configuration**

PIN	Function	PIN	Function
1	N/C	9	N/C
2	N/C	10	RF
3	LO	11	N/C
4	N/C	12	N/C
5	N/C	13	N/C
6	N/C	14	IF
7	N/C	15	N/C
8	N/C	16	N/C

### **Ordering Information**

Part Number	Package
MA4EXP190H1-1277T	Tape and Reel
MAMX-090190-000SMB	Sample Test Board

#### Mixer Schematic



<sup>\*</sup> Restrictions on Hazardous Substances, European Union Directive 2002/95/EC.

1

## MA4EXP190H1-1277T



# Silicon Double Balanced HMIC Mixer 1700 - 2200 MHz

Rev. V4

### Electrical Specifications @ +25 °C

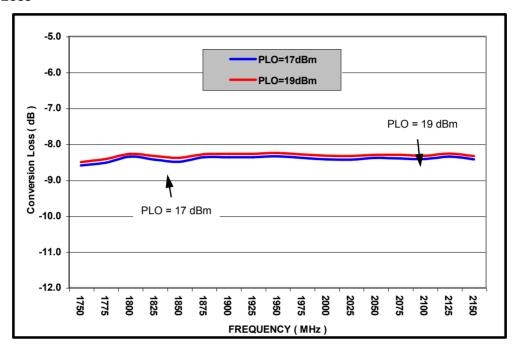
Parameter	Frequency Range	Test Conditions	Units	Min.	Avg.	Max.
Conversion Loss	1925 MHz 1700-2200 MHz	LO Drive = +19 dBm RF = -10 dBm, IF = 60 MHz	dB	-	8.3 8.4	9.5 9.5
L - R Isolation	1925 MHz 1700-2200 MHz	LO Drive = +17 dBm RF Level = -10 dBm	dB	-	48.0 48.0	-
L - I Isolation	1925 MHz 1700-2200 MHz	LO Drive = +17 dBm RF Level = -10 dBmm	dB	-	46.0 44.0	-
R - I Isolation	1925 MHz 1700-2200 MHz	LO Drive = +17 dBm RF Level = -10 dBm	dB		25.0 25.0	-
RF VSWR	1925 MHz 1700-2200 MHz	LO Drive = +17 dBm RF Level = -10 dBm	Ratio		1.1:1 1.3:1	-
IF VSWR	DC - 500 MHz	LO Drive = +17 dBm RF Level = -10 dBm	Ratio		1.6:1 -	-
Input IP3	2025 MHz 1700-2200 MHz	LO Drive = +19 dBm RF = -10 dBm, IF = 60 MHz	dBm		34.0 32.0	-
Input 1 dB Compression	1925 MHz 1700-2200 MHz	LO Drive = +17 dBm IF = 60 MHz	dBm		11.3 11.2	-
IF1 dB Bandwidth	DC-400 MHz	LO = 1850 MHz @ +17dBm	MHz	0	-	400



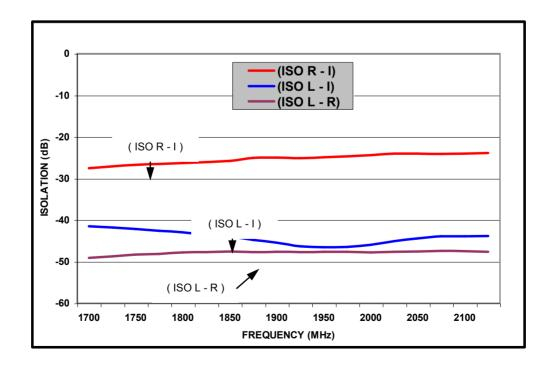
Rev. V4

### Typical Performance Curves (LO Drive = +17 dBm, RF = -10 dBm, IF = 60 MHz)

#### **Conversion Loss**



#### Isolation

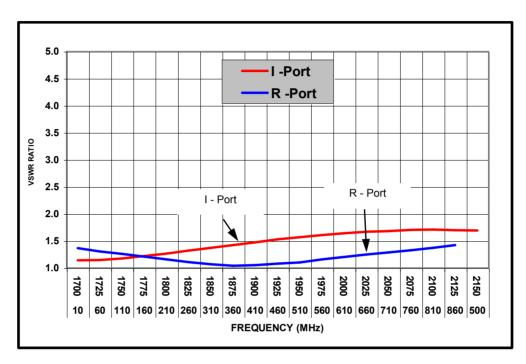




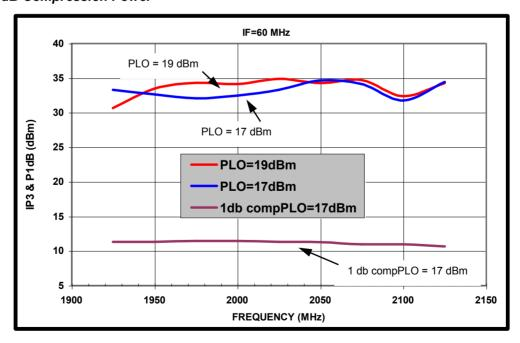
Rev. V4

Typical Performance Curves (LO Drive = +17 dBm, RF = -10 dBm, IF = 60 MHz)

RF & IF VSWR



Input IP3 & 1dB Compression Power

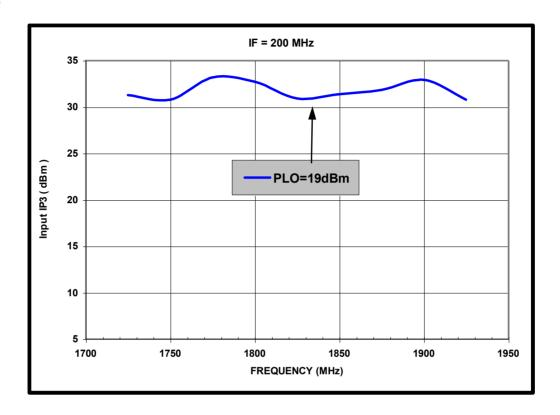




Rev. V4

### Typical Performance Curves (LO Drive = +19 dBm, RF = -10 dBm, IF = 60 MHz)

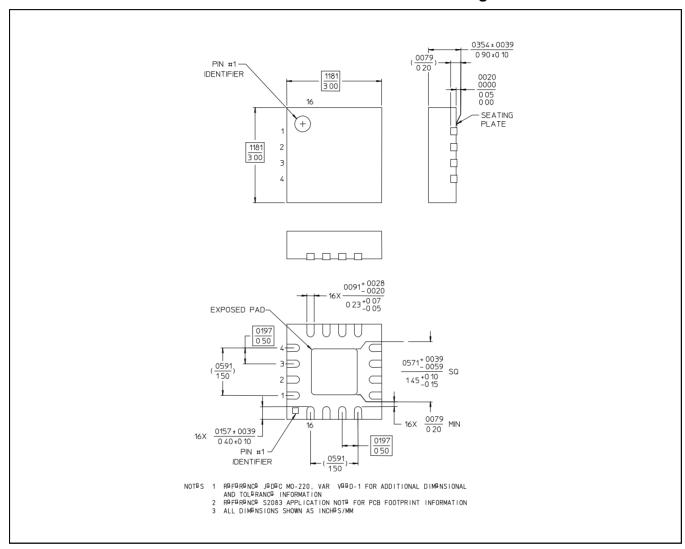
Input IP3





Rev. V4

#### MA4EXP190H1-1277T Outline - 3mm FQFP-N 16 Lead Saw Singulated



### MA4EXP190H1-1277T



Silicon Double Balanced HMIC Mixer 1700 - 2200 MHz

Rev. V4

#### M/A-COM Technology Solutions Inc. All rights reserved.

Information in this document is provided in connection with M/A-COM Technology Solutions Inc ("MACOM") products. These materials are provided by MACOM as a service to its customers and may be used for informational purposes only. Except as provided in MACOM's Terms and Conditions of Sale for such products or in any separate agreement related to this document, MACOM assumes no liability whatsoever. MACOM assumes no responsibility for errors or omissions in these materials. MACOM may make changes to specifications and product descriptions at any time, without notice. MACOM makes no commitment to update the information and shall have no responsibility whatsoever for conflicts or incompatibilities arising from future changes to its specifications and product descriptions. No license, express or implied, by estoppels or otherwise, to any intellectual property rights is granted by this document.

THESE MATERIALS ARE PROVIDED "AS IS" WITHOUT WARRANTY OF ANY KIND, EITHER EXPRESS OR IMPLIED, RELATING TO SALE AND/OR USE OF MACOM PRODUCTS INCLUDING LIABILITY OR WARRANTIES RELATING TO FITNESS FOR A PARTICULAR PURPOSE, CONSEQUENTIAL OR INCIDENTAL DAMAGES, MERCHANTABILITY, OR INFRINGEMENT OF ANY PATENT, COPYRIGHT OR OTHER INTELLECTUAL PROPERTY RIGHT. MACOM FURTHER DOES NOT WARRANT THE ACCURACY OR COMPLETENESS OF THE INFORMATION, TEXT, GRAPHICS OR OTHER ITEMS CONTAINED WITHIN THESE MATERIALS. MACOM SHALL NOT BE LIABLE FOR ANY SPECIAL, INDIRECT, INCIDENTAL, OR CONSEQUENTIAL DAMAGES, INCLUDING WITHOUT LIMITATION, LOST REVENUES OR LOST PROFITS, WHICH MAY RESULT FROM THE USE OF THESE MATERIALS.

MACOM products are not intended for use in medical, lifesaving or life sustaining applications. MACOM customers using or selling MACOM products for use in such applications do so at their own risk and agree to fully indemnify MACOM for any damages resulting from such improper use or sale.