# SKYWORKS

### DATA SHEET

# **SMV1281 Series: Hyperabrupt Junction Tuning Varactors**

### **Applications**

- Wideband VCOs
- · High-volume, low-cost systems

## **Features**

- High tuning ratio
- Packages rated MSL1, 260 °C per JEDEC J-STD-020



Skyworks Green™ products are RoHS (Restriction of Hazardous Substances)-compliant, conform to the EIA/EICTA/JEITA Joint Industry Guide (JIG) Level A guidelines, are halogen free according to IEC-61249-2-21, and contain <1,000 ppm antimony trioxide in polymeric materials.



### **Description**

The SMV1281 series of surface mount hyperabrupt junction varactor diodes are designed for very high capacitance tuning ratios with a low series resistance, which makes these devices especially attractive for wideband Voltage-Controlled Oscillator (VCO) applications.

Table 1 describes the packages and markings of the SMV1281 varactors.

### Table 1. Packaging and Marking

Single	Single
SC-79 Green™	SOD-323 Green™
SMV1281-079LF Marking: Cathode	SMV1281-011LF Marking: HP
Ls = 0.7 nH	Ls = 1.5 nH



The Pb-free symbol or "LF" in the part number denotes a lead-free, RoHS-compliant package unless otherwise noted as Green<sup>TM</sup>. Tin/lead (Sn/Pb) packaging is not recommended for new designs.

Table 2. S	SMV1281	Series	Absolute	Maximum	<b>Ratings</b>
------------	---------	--------	----------	---------	----------------

Parameter	Symbol	Minimum	Maximum	Units
Reverse voltage	VR		24	٧
Forward current	lF		20	mA
Power dissipation	Pdis		250	mW
Operating temperature	Тор	-55	+125	°C
Storage temperature	Тята	-55	+150	°C

Note: Exposure to maximum rating conditions for extended periods may reduce device reliability. There is no damage to device with only one parameter set at the limit and all other parameters set at or below their nominal value. Exceeding any of the limits listed here may result in permanent damage to the device.



### Attention: Observe Precautions for Handling Electrostatic Sensitive Devices ESD Charged Device Model (CDM) = 2 kV (Class 4) ESD Human Body Model (HBM) = 4 kV (Class 3A) ESD Man-Machine (MM) Model = 400 V (Class C)

Electrostatic Discharge (ESD) can damage this device, which must be protected from ESD at all times. Static charges may easily produce potentials of several kilovolts on the human body or equipment, which can discharge without detection. Industry-standard ESD precautions should be used at all times.

# Table 3. SMV1281 Series Electrical Specifications (Note 1) (Top = $25 \circ$ C, Unless Otherwise Noted)

Parameter	Symbol	Test Condition	Min	Typical	Мах	Units
Reverse current	IR	$V_R = 20 V$			20	nA
Capacitance	Ст		7.8 0.6	8.6 0.7	9.5 0.8	pF pF
Capacitance ratio	CTR	$V_R = 1 V/20 V$		12		-
Resistance	Rs	$f = 500 \text{ MHz}, \text{ V}_{\text{R}} = 1 \text{ V}$		1.7		Ω
Breakdown voltage	VBR	$I_R = 10 \ \mu A$	24			V

Note 1: Performance is guaranteed only under the conditions listed in this Table.

### **Electrical and Mechanical Specifications**

The absolute maximum ratings of the SMV1281 varactors are provided in Table 2. Electrical specifications are provided in Table 3. Typical capacitance values are listed in Table 4. Typical capacitance vs reverse voltage performance for the SMV1281 varactors is illustrated in Figure 1.

The SPICE model for the SMV1281 varactor series is shown in Figure 2 and the associated model parameters are provided in Table 5.

Package dimensions are shown in Figures 3 and 5, and tape and reel drawings are provided in Figures 4 and 6.

### **Package and Handling Information**

Instructions on the shipping container label regarding exposure to moisture after the container seal is broken must be followed.

Otherwise, problems related to moisture absorption may occur when the part is subjected to high temperature during solder assembly.

The SMV1281 varactors are rated to Moisture Sensitivity Level 1 (MSL1) at 260 °C. They can be used for lead or lead-free soldering. For additional information, refer to the Skyworks Application Note, *Solder Reflow Information*, document number 200164.

Care must be taken when attaching this product, whether it is done manually or in a production solder reflow environment. Production quantities of this product are shipped in a standard tape and reel format.

VR	Ст (рF)
(V)	
0	13.30
1	8.60
2	6.30
3	4.80
4	3.60
5	2.70
6	2.00
7	1.60
8	1.40
9	1.20
10	1.10
11	1.00
12	0.94
13	0.89
14	0.85
15	0.81
16	0.78
17	0.75
18	0.73
19	0.71
20	0.69

#### **Table 4. Capacitance vs Reverse Voltage**

# **Typical Performance Characteristics**

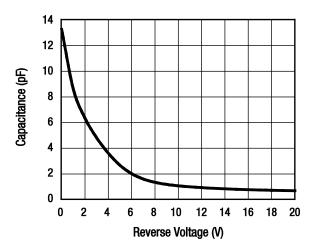


Figure 1. Capacitance vs Reverse Voltage

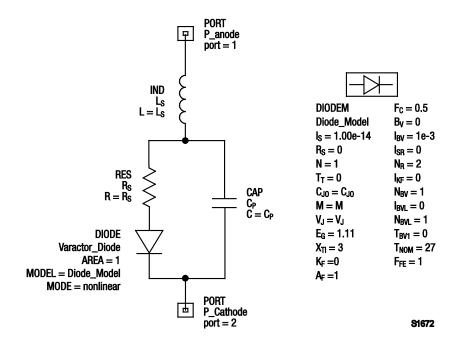
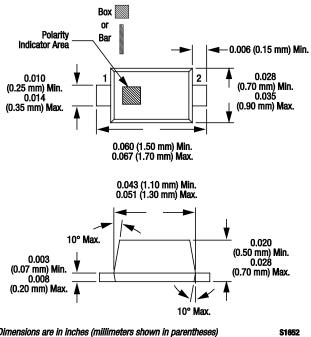


Figure 2. SPICE Model

### **Table 5. SPICE Model Parameters**

Part Number	Cjo (pF)	VJ (V)	М	СР (р <b>F</b> )	<b>Rs</b> (Ω)	Ls (nH)
SMV1281-011LF SMV1281-079LF	13	14	6	0.62	1.7	1.2



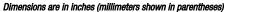
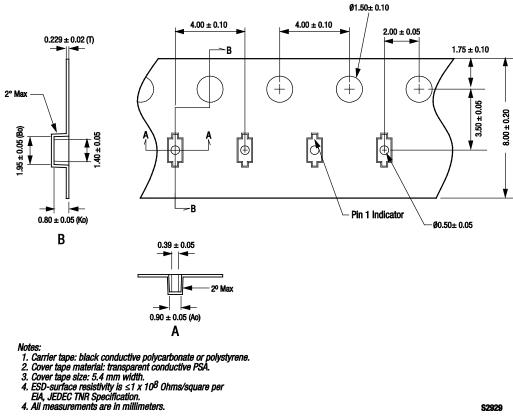
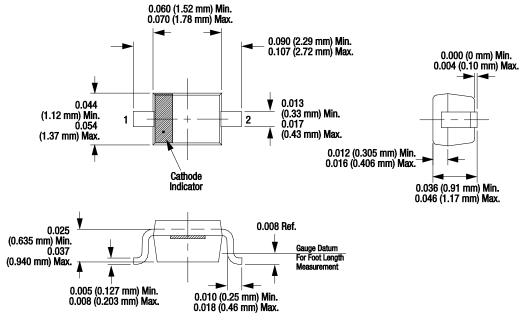


Figure 3. SC-79 Package Dimensions



S2929

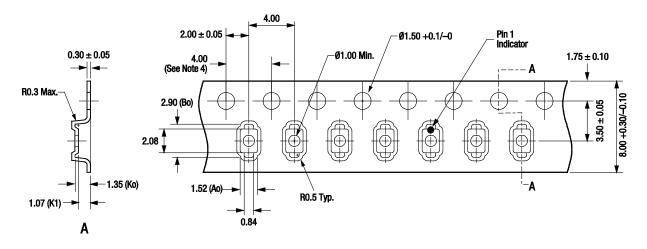
Figure 4. SC-79 Tape and Reel Dimensions





S1619





Notes:

1. 2.

3.

s: Carrier tape: black conductive polystyrene. Cover tape: transparent conductive PSA. Cover tape size: 5.4 mm width. 10 sprocket hole pitch cumulative tolerance: ±0.20 mm.

4. 5. All measurements are in millimeters.

S2910

#### Figure 6. SOD-323 Tape and Reel Dimensions

Copyright © 2002-2007, 2009, 2010, 2011, 2012 Skyworks Solutions, Inc. All Rights Reserved.

Information in this document is provided in connection with Skyworks Solutions, Inc. ("Skyworks") products or services. These materials, including the information contained herein, are provided by Skyworks as a service to its customers and may be used for informational purposes only by the customer. Skyworks assumes no responsibility for errors or omissions in these materials or the information contained herein. Skyworks may change its documentation, products, services, specifications or product descriptions at any time, without notice. Skyworks makes no commitment to update the materials or information and shall have no responsibility whatsoever for conflicts, incompatibilities, or other difficulties arising from any future changes.

No license, whether express, implied, by estoppel or otherwise, is granted to any intellectual property rights by this document. Skyworks assumes no liability for any materials, products or information provided hereunder, including the sale, distribution, reproduction or use of Skyworks products, information or materials, except as may be provided in Skyworks Terms and Conditions of Sale.

THE MATERIALS, PRODUCTS AND INFORMATION ARE PROVIDED "AS IS" WITHOUT WARRANTY OF ANY KIND, WHETHER EXPRESS, IMPLIED, STATUTORY, OR OTHERWISE, INCLUDING FITNESS FOR A PARTICULAR PURPOSE OR USE, MERCHANTABILITY, PERFORMANCE, QUALITY OR NON-INFRINGEMENT OF ANY INTELLECTUAL PROPERTY RIGHT; ALL SUCH WARRANTIES ARE HEREBY EXPRESSLY DISCLAIMED. SKYWORKS DOES NOT WARRANT THE ACCURACY OR COMPLETENESS OF THE INFORMATION, TEXT, GRAPHICS OR OTHER ITEMS CONTAINED WITHIN THESE MATERIALS. SKYWORKS SHALL NOT BE LIABLE FOR ANY DAMAGES, INCLUDING BUT NOT LIMITED TO ANY SPECIAL, INDIRECT, INCIDENTAL, STATUTORY, OR CONSEQUENTIAL DAMAGES, INCLUDING WITHOUT LIMITATION, LOST REVENUES OR LOST PROFITS THAT MAY RESULT FROM THE USE OF THE MATERIALS OR INFORMATION, WHETHER OR NOT THE RECIPIENT OF MATERIALS HAS BEEN ADVISED OF THE POSSIBILITY OF SUCH DAMAGE.

Skyworks products are not intended for use in medical, lifesaving or life-sustaining applications, or other equipment in which the failure of the Skyworks products could lead to personal injury, death, physical or environmental damage. Skyworks customers using or selling Skyworks products for use in such applications do so at their own risk and agree to fully indemnify Skyworks for any damages resulting from such improper use or sale.

Customers are responsible for their products and applications using Skyworks products, which may deviate from published specifications as a result of design defects, errors, or operation of products outside of published parameters or design specifications. Customers should include design and operating safeguards to minimize these and other risks. Skyworks assumes no liability for applications assistance, customer product design, or damage to any equipment resulting from the use of Skyworks products outside of stated published specifications or parameters.

Skyworks, the Skyworks symbol, and "Breakthrough Simplicity" are trademarks or registered trademarks of Skyworks Solutions, Inc., in the United States and other countries. Third-party brands and names are for identification purposes only, and are the property of their respective owners. Additional information, including relevant terms and conditions, posted at www.skyworksinc.com, are incorporated by reference.