

Silicon Double Balanced HMIC Mixer 850 - 1050 MHz

Features

- +21 dBm Typical Input IP3
- 8.3 dB Typical Conversion Loss
- +5 to +10 dBm LO Drive
- Fully Balanced Passive Mixer
- Low Cost Miniature Plastic MLP Package
- Lead Free (RoHS* Compliant) with 260°C Reflow Capability
- 100% Matte Tin Plating

Description

MAMX-090950-1277LT is a 850 - 1050 MHz silicon monolithic double balanced mixer in a low cost miniature surface mount MLP 3 mm, 16 lead plastic package. The die uses M/A-COM's unique HMIC silicon/glass process to realize low loss passive elements while retaining the advantages of medium barrier silicon Schottky barrier diodes.

Applications

These mixers are well suited for GSM and CDMA Cellular basestation applications where small size and high performance are required. Typical Applications include frequency conversion, modulation, and demodulation in wireless receivers and transmitters.

Ordering Information

Model No.	Package		
MAMX-090950-1277LT	Tape and Reel		


Absolute Maximum Ratings ^{1,2}

Parameter	Maximum Rating		
Operating Temperature	-65°C to +125°C		
Storage Temperature	-65°C to 150°C		
Incident LO Power	+20 dBm		
Incident RF Power	+20 dBm		
Soldering Temperature	+260°C max.		

1. Exceeding these limits may cause permanent damage.

2. Please refer to application note M538 for surface mounting instructions

MLP 3mm Package - Circuit Side

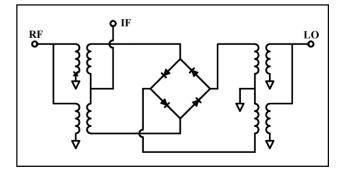


PIN Configuration³

PIN	Function	PIN	Function	
1	N/C	9	N/C	
2	N/C	10	RF	
3	LO	11	N/C	
4	N/C	12	N/C	
5	N/C	13	N/C	
6	N/C	14	IF	
7	N/C	15	N/C	
8	N/C	16	N/C	

3. Center area is ground

Schematic



Rev. V3

^{*} Restrictions on Hazardous Substances, European Union Directive 2002/95/EC.

¹

M/A-COM Technology Solutions Inc. (MACOM) and its affiliates reserve the right to make changes to the product(s) or information contained herein without notice. Visit www.macom.com for additional data sheets and product information.

Silicon Double Balanced HMIC Mixer 850 - 1050 MHz

Electrical Specifications @ 25°C

-	•					
Parameter	Frequency Range	Test Conditions	Units	Min.	Тур.	Max.
Conversion Loss	900 MHz 850 - 1050 MHz	LO Drive = +7 dBm RF = -10 dBm, IF = 60 MHz	dB dB		8.2 8.5	8.9 9.5
L - R Isolation	900 MHz 850 - 1050 MHz	LO Drive = +7 dBm RF Level = -10 dBm	dB dB		65 62	_
L - I Isolation	900 MHz 850 - 1050 MHz	LO Drive = +7 dBm RF Level = -10 dBm	dB dB		46 46	_
R - I Isolation	900 MHz 850 - 1050 MHz	LO Drive = +7 dBm RF Level = -10 dBm	dB dB		23 23	_
LO VSWR	900 MHz 850 - 1050 MHz	LO Drive = +7 dBm RF Level = -10 dBm	Ratio Ratio		1.5:1 1.5:1	_
RF VSWR	900 MHz 850 - 1050 MHz	LO Drive = +7 dBm RF Level = -10 dBm	Ratio Ratio	_	1.3:1 1.5:1	_
IF VSWR	DC - 400 MHz	LO Drive = +7 dBm RF Level = -10 dBm	Ratio Ratio	_	1.5:1 1.5:1	_
Input IP3	900 MHz 850 - 1050 MHz	LO Drive = +7 dBm RF = -10 dBm, IF = 60 MHz	dBm dBm	17.8 16.9	21.0 20.5	_
Input 1 dB Compression	900 MHz 850 - 1050 MHz	LO Drive = +7 dBm IF = 60 MHz	dBm dBm	_	4.3 4.3	_
IF 1 dB Bandwidth	DC - 400 MHz	LO = 900 MHz @ +7 dBm	MHz	0	_	400

M/A-COM Technology Solutions Inc. (MACOM) and its affiliates reserve the right to make changes to the product(s) or information contained herein without notice. Visit <u>www.macom.com</u> for additional data sheets and product information.

Rev. V3





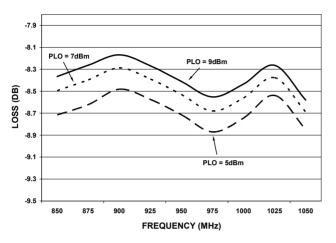
Rev. V3

Silicon Double Balanced HMIC Mixer 850 - 1050 MHz

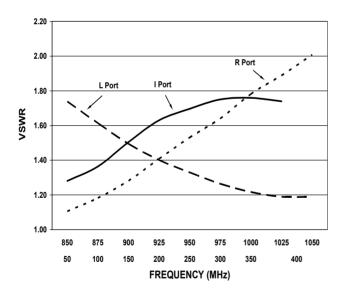
Typical Performance Curves

Conversion Loss vs. Frequency

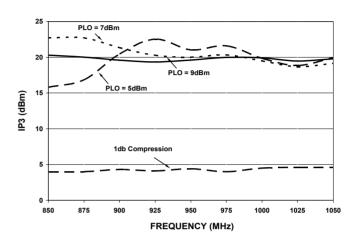
LO Drive = +5/+7/+9 dBm, RF = -10 dBm, IF = 60 MHz



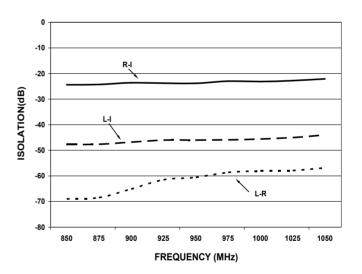
VSWR vs. Frequency LO Drive = +7 dBm, RF = -10 dBm, IF = 60 MHz



Input 1 dB & P1dB vs. Frequency LO Drive = +5/+7/+9 dBm, RF = -10 dBm, IF = 60 MHz



Isolation vs. Frequency LO Drive = +7 dBm, RF = -10 dBm

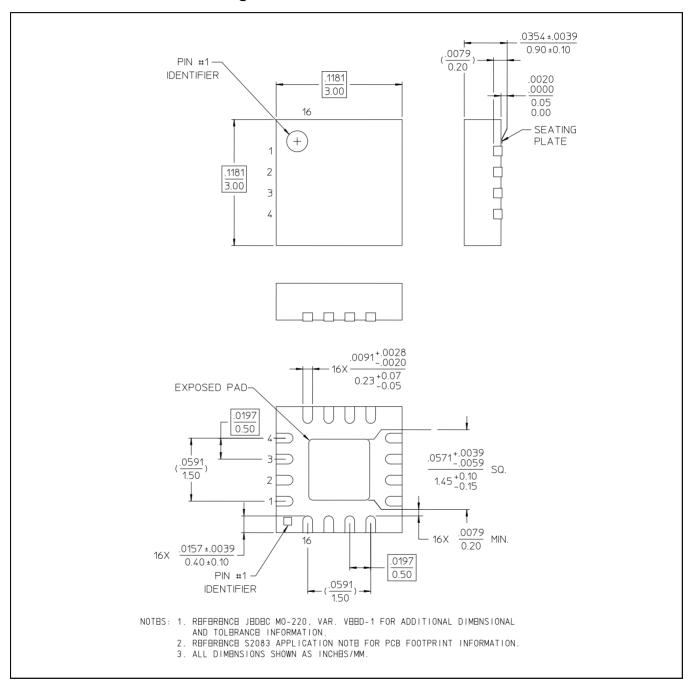


M/A-COM Technology Solutions Inc. (MACOM) and its affiliates reserve the right to make changes to the product(s) or information contained herein without notice. Visit www.macom.com for additional data sheets and product information.



Silicon Double Balanced HMIC Mixer 850 - 1050 MHz

MAMX-090950-1277LT Outline 3mm FQFP - 16 Lead Saw Singulated



4

M/A-COM Technology Solutions Inc. (MACOM) and its affiliates reserve the right to make changes to the product(s) or information contained herein without notice. Visit www.macom.com for additional data sheets and product information.

Rev. V3

Silicon Double Balanced HMIC Mixer 850 - 1050 MHz



Rev. V3

M/A-COM Technology Solutions Inc. All rights reserved.

Information in this document is provided in connection with M/A-COM Technology Solutions Inc ("MACOM") products. These materials are provided by MACOM as a service to its customers and may be used for informational purposes only. Except as provided in MACOM's Terms and Conditions of Sale for such products or in any separate agreement related to this document, MACOM assumes no liability whatsoever. MACOM assumes no responsibility for errors or omissions in these materials. MACOM may make changes to specifications and product descriptions at any time, without notice. MACOM makes no commitment to update the information and shall have no responsibility whatsoever for conflicts or incompatibilities arising from future changes to its specifications and product descriptions. No license, express or implied, by estoppels or otherwise, to any intellectual property rights is granted by this document.

THESE MATERIALS ARE PROVIDED "AS IS" WITHOUT WARRANTY OF ANY KIND, EITHER EXPRESS OR IMPLIED, RELATING TO SALE AND/OR USE OF MACOM PRODUCTS INCLUDING LIABILITY OR WARRANTIES RELATING TO FITNESS FOR A PARTICULAR PURPOSE, CONSEQUENTIAL OR INCIDENTAL DAMAGES, MERCHANTABILITY, OR INFRINGEMENT OF ANY PATENT, COPYRIGHT OR OTHER INTELLECTUAL PROPERTY RIGHT. MACOM FURTHER DOES NOT WARRANT THE ACCURACY OR COMPLETENESS OF THE INFORMATION, TEXT, GRAPHICS OR OTHER ITEMS CONTAINED WITHIN THESE MATERIALS. MACOM SHALL NOT BE LIABLE FOR ANY SPECIAL, INDIRECT, INCIDENTAL, OR CONSEQUENTIAL DAMAGES, INCLUDING WITHOUT LIMITATION, LOST REVENUES OR LOST PROFITS, WHICH MAY RESULT FROM THE USE OF THESE MATERIALS.

MACOM products are not intended for use in medical, lifesaving or life sustaining applications. MACOM customers using or selling MACOM products for use in such applications do so at their own risk and agree to fully indemnify MACOM for any damages resulting from such improper use or sale.

5

M/A-COM Technology Solutions Inc. (MACOM) and its affiliates reserve the right to make changes to the product(s) or information contained herein without notice. Visit www.macom.com for additional data sheets and product information.