

## RSM MULTI-PORT SERIES SWITCHES

Renaissance Electronics multi-port switches are broadband, (DC-18 GHz) available in a normally open configuration. These switches have break before make RF contacts that switch from a common input to any of 6 outputs. Multi-port switches offer low insertion loss, minimal VSWR, and high isolation. Our multi-port switches are designed for high reliability and consistent performance.

#### RSM MULTI-PORT

### FEATURES:

- Low insertion loss and high isolation: better signal integrity and less crosstalk.
- Long term reliability: reduce your system maintenance cost.
- High power handling capability.
- Excellent repeatability: improve your yield and lower your cost.

### **OPERATING MODES:**

- Normally open
- Normally open with TTL logic

### SPECIFICATIONS:

Common Specifications Switch Type: Frequency Range: Impedance: Connectors: Bias Connection: Switching Time: Life:

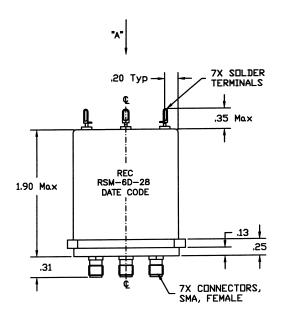
Multi-port DC – 18 GHz 50 ohms SMA Female Solder Terminals 20 milliseconds 2,000,000 Cycles minimum

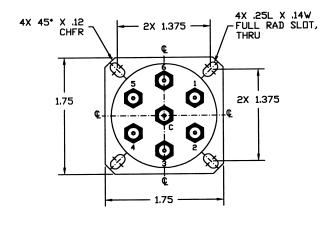
Operating Environment Operating Temperature:

Storage Temperature:

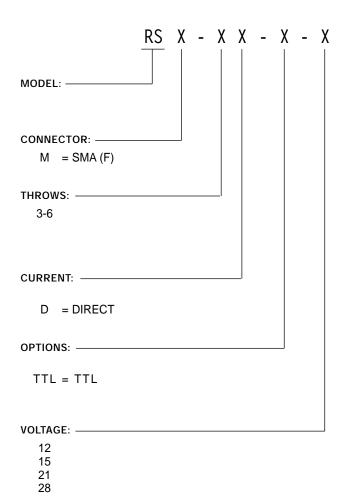
0 to +70°C; -40 to +85°C  $\leq$  30% humidity -65 to +125°C







HOW TO ORDER - COAXIAL SWITCHES



# ELECTRICAL CHARACTERISTICS:

	Frequency Range GHz	Insertion Loss dB max	Port-to-Port Isolation dB min	VSWR	Typical Switching Time mS	CW RF Power Handling Watts max	DC Supply Volts @ 50 mA max
	DC-3	0.2	75	< 1.2	20	200	+28*
	3-8	0.3	70	< 1.3		70	
	8-12	0.4	60	< 1.4		60	
	12-18	0.5	60	< 1.5		50	
*Other voltages available							

