Precision Fixed Attenuator

BW-S6W5+

 50Ω

5W

6dB

DC to 18000 MHz

Maximum Ratings

Operating Temperature -55°C to 100°C Storage Temperature -55°C to 100°C**

**With mated connectors. Unmated, 85°C max.

Permanent damage may occur if any of these limits are exceeded.

Features

• DC to 18000 MHz

Applications

 instrumentation • test set-ups

matching

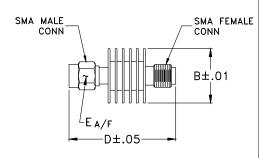
- precise attenuation
- excellent VSWR, 1.20 typ.
- stainless steel SMA male and female connectors

Connectors Model SMA Female-SMA Male BW-S6W5+

+RoHS Compliant

The +Suffix identifies RoHS Compliance. See our web site for RoHS Compliance methodologies and qualifications

Outline Drawing



Outline Dimensions (inch)

В D Ε wt 1.20 .61 .312 grams 15.49 30.48 7.92 9.1

Electrical Specifications

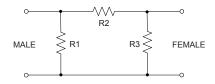
| FREQ. RANGE (MHz) | NGE (dB) | | VSWR² (:1) | | | MAX. INPUT POWER ³ |
|-------------------------------|----------|----------|-------------|------------|---------------|-------------------------------------|
| | | | DC-4 GHz | 4-8 GHz | 8-12.4 GHz | (W) |
| f _L f _U | Nom. | ACCURACY | Max. | Max. | Max. | |
| DC-18000 | 6 | ±0.40 | 1.20 | 1.25 | 1.30 | 5 |

- 1. At 25°C, accuracy includes frequency and power variations. Temperature coefficient for attenuation: .0004dB/dB/°C typ.
- 2. VSWR from 12.4 to 18 GHz, 1.6:1 typ.
- 3. Average power at 25°C ambient, derate linearly to 2W at 100°C. Peak Power 125W max. 5µsec pulse width, 100 Hz PRF.

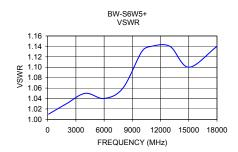
Typical Performance Data

| Frequency (MHz) | Attenuation (dB) | VSWR (:1) | |
|--------------------|---------------------|--------------|--|
| 100 | 5.94 | 1.01 | |
| 2000 | 5.96 | 1.03 | |
| 4000 | 5.99 | 1.05 | |
| 6000 | 6.00 | 1.04 | |
| 8000 | 6.01 | 1.06 | |
| 10000 | 6.03 | 1.13 | |
| 11000 | 6.04 | 1.14 | |
| 13000 | 6.08 | 1.14 | |
| 15000 | 6.08 | 1.10 | |
| 18000 | 6.15 | 1.14 | |

Electrical Schematic







Notes
A. Performance and quality attributes and conditions not expressly stated in this specification document are intended to be excluded and do not form a part of this specification document.

B. Electrical specifications and performance data contained in this specification document are based on Mini-Circuit's applicable established test performance criteria and measurement instructions.

C. The parts covered by this specification document are subject to Mini-Circuit's standard limited warranty and terms and conditions (collectively, "Standard Terms"); Purchasers of this part are entitled to the rights and benefits contained therein. For a full statement of the Standard Terms and the exclusive rights and remedies thereunder, please visit Mini-Circuits' website at www.mini-circuits.com/MCLStore/terms.jsp