



## **TECHNICAL DATA SHEET**

PE15A7000

The PE15A7000 is a digitally controlled variable gain amplifier which operates from 100 MHz to 18.0 GHz. The gain level is 50 dB min with available attenuation ranging up to 60 dB, and output P1dB of 14 dBm typical. The unit has an attenuation control knob on the front panel, but also has an RS-232 control feature. By connecting a serial cable from a remote PC computer to the 9 pin d-subminiature connector at the rear of the unit, commands may be sent controlling the attenuation levels. A detailed operating procedure can be downloaded from the webpage. The 19 inch rack mount package size is 1U High 10 inch Deep, and operates over a temperature range of -40oC to +85oC. The RF Input and Output Connectors are SMA Female.

#### **Features**

- 1 U Rack Mounted Unit
- Frequency Range 0.1 to 18 GHz
- Gain 50 dB Minimum
- Variable Attenuation Range: 60 dB

- Gain Flatness ±2.0 dB Typical
- OP1dB +14 dBm Typical
- RF Input/Output SMA Female Connectors
- RS-232 Control Feature

#### **Applications**

Test Labs

- Instumentation Test Rack
- · Military Communications

## **Electrical Specifications** (TA = +25°C)

Description	Minimum	Typical	Maximum	Units
Frequency Range	0.1		18	GHz
Small Signal Gain	50			dB
Gain Flatness		±2		dB
(Up to 55 dB Attenuation)				
Attenuation Range	0		60	dB
Attenuation Step Size	1			dB
Output at 1 dB Compression Point		+14		dBm
Noise Figure		6.5		dB
Input VSWR		2:1		
Output VSWR		2:1		
Operating AC Voltage		120 VAC, 50/60 Hz	<u>z</u>	
(Supplied with a fuse, 6 foot power cord	, ON/OFF switch and LED	power indicator)		
Operating Temperature Range	-40		+85	°C

Click the following link (or enter part number in "SEARCH" on website) to obtain additional part information including price, inventory and certifications: 50 dB Gain, 14 dBm P1dB, 100 MHz to 18 GHz, Variable Gain Amplifier, 6.5 dB NF, SMA PE15A7000

(UL)

ISO 9001: 2008 Registered





# **TECHNICAL DATA SHEET**

PE15A7000

#### **Mechanical Specifications**

Size

Length 19 in [482.6 mm] 10.79 in [274.07 mm] Width 1.73 in [43.94 mm] Height Input Connector SMA Female **Output Connector** SMA Female

#### **Environmental Specifications**

Temperature

Operating Range -40 to +85 deg C Storage Range -40 to +100 deg C

MIL-STD-202F, METHOD 103B COND. B Humidity Shock MIL-STD-202F, METHOD 213B COND. B MIL-STD-202F, METHOD 204D COND. B Vibration MIL-STD-202F, METHOD 105C COND. B Altitude Temperature Cycle MIL-STD-202F, METHOD 107D COND. A

#### Compliance Certifications (visit www.Pasternack.com for current document)

Not RoHS Compliant

#### **Plotted and Other Data**

Notes:

· Values at +25 °C, sea level





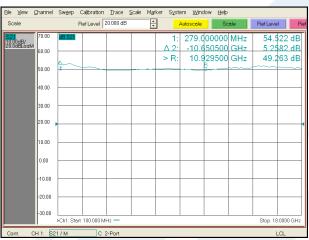


# **TECHNICAL DATA SHEET**

PE15A7000

#### **Typical Performance Data**

## **Gain**



Gain Flatness: ±2.6dB



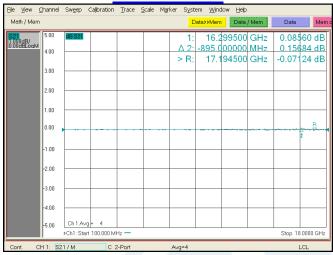




# **TECHNICAL DATA SHEET**

PE15A7000





## **10dB Attenuation**



Gain Flatness: ±0.8dB



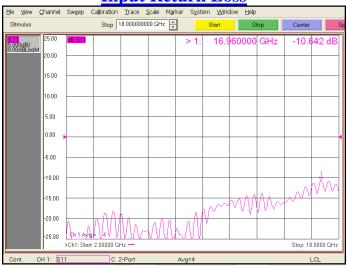




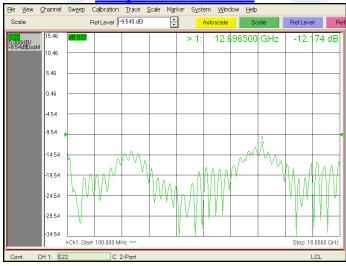
# **TECHNICAL DATA SHEET**

PE15A7000





# **Output Return Loss**









# **TECHNICAL DATA SHEET**

PE15A7000





Gain Flatness: ±0.8dB

## **30dB Attenuation**



Gain Flatness: ±0.96dB







## **TECHNICAL DATA SHEET**

PE15A7000

50 dB Gain, 14 dBm P1dB, 100 MHz to 18 GHz, Variable Gain Amplifier, 6.5 dB NF, SMA from Pasternack Enterprises has same day shipment for domestic and International orders. Our RF, microwave and millimeter wave products maintain a 99% availability and are part of the broadest selection in the industry.

Click the following link (or enter part number in "SEARCH" on website) to obtain additional part information including price, inventory and certifications: 50 dB Gain, 14 dBm P1dB, 100 MHz to 18 GHz, Variable Gain Amplifier, 6.5 dB NF, SMA PE15A7000

URL: http://www.pasternack.com/50-db-gain-18-ghz-variable-gain-amplifier-6.5-db-sma-pe15a7000-p.aspx

The information contained in this document is accurate to the best of our knowledge and representative of the part described herein. It may be necessary to make modifications to the part and/or the documentation of the part, in order to implement improvements. Pasternack reserves the right to make such changes as required. Unless otherwise stated, all specifications are nominal. Pasternack does not make any representation or warranty regarding the suitability of the part described herein for any particular purpose, and Pasternack does not assume any liability arising out of the use of any part or documentation.

Pasternack Enterprises, Inc. • P.O. Box 16759, Irvine, CA 92623

Phone: (866) 727-8376 or (949) 261-1920 • Fax: (949) 261-7451

Sales@Pasternack.com • Techsupport@Pasternack.com



ISO 9001 : 2008 Registered

# PE15A7000 CAD Drawing

50 dB Gain, 14 dBm P1dB, 100 MHz to 18 GHz, Variable Gain Amplifier, 6.5 dB NF, SMA

