Low Pass Filter

VLF-630+ VLF-630

50Ω

*DC to 630 MHz

Maximum Ratings

Operating Temperature	-55°C to 100°C
Storage Temperature	-55°C to 100°C
RF Power Input*	8.5W max. at 25°C
DC Current Input to Output	0.5A max. at 25°C

^{*} Passband rating, derate linearly to 3.5W at 100°C ambient.

Features

- rugged uni-body construction, small size
- 7 sections
- excellent power handling, 8.5W
- temperature stable

Applications

 harmonic rejection • transmitters/receivers

· low cost

• lab use

• protected by U.S. Patent 6,943,646

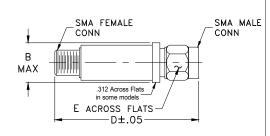
CASE STYLE: FF704

Connectors	Model	Price	Qty.
SMA	VLF-630(+)	\$21.95 ea.	(1-9)

+RoHS Compliant

The +Suffix identifies RoHS Compliance. See our web site for RoHS Compliance methodologies and qualifications

Outline Drawing



Outline Dimensions (inch)

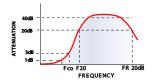
wt	Ε	D	В
grams	.312	1.43	.410
10.0	7 92	36 32	10 41

Electrical Specifications at 25°C

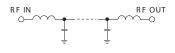
PASSBAND (MHz)	fco, MHz Nom.	STOP BAND (MHz) (loss, dB)			VSWR (:1)		NO. OF SECTIONS
(loss < 1.2 dB)	(loss 3 dB)	f 20	40	fr 20	Stopband	Passband	
Max.	Тур.	Min.	Тур.	Тур.	Тур.	Тур.	
*DC-630	830	1000	1050-3500	6000	20	1.2	7

^{*} Not for use with DC voltage at input and output ports

typical frequency response

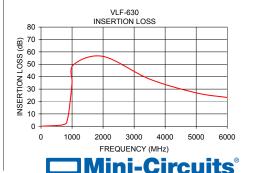


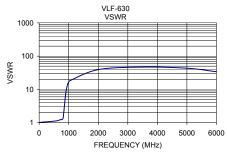
electrical schematic



Typical Performance Data at 25°C

Frequency (MHz)	Insertion Loss (dB)	VSWR (:1)
1	0.05	1.01
100	0.19	1.04
350	0.42	1.08
630	0.89	1.15
700	1.17	1.22
800	2.16	1.30
830	3.34	1.92
880	8.80	5.25
910	14.08	8.64
960	24.64	13.92
1000	35.29	16.72
1050	49.74	18.50
2000	56.37	39.49
3500	38.09	46.96
5000	26.98	43.44
6000	23.24	34.07





For detailed performance specs & shopping online see web site

ISO 9001 ISO 14001 AS 9100 CERTIFIED P.O. Box 350166, Brooklyn, New York 11235-0003 (718) 934-4500 Fax (718) 332-4661 The Design Engineers Search Engine Provides ACTUAL Data Instantly at minicipality.com

IF/RF MICROWAVE COMPONENTS