Low Pass Filter

ZX75LP-288+

50 Ω DC to 288 MHz

The Big Deal

- · High rejection
- Low Insertion loss, 1.1 dB typical in passband
- Fast roll-off
- Good VSWR
- Connectorized package



Product Overview

ZX75LP-288+ is a 50Ω low pass filter built in a connectorized package. Covering DC-288 MHz bandwidth, these units offer good matching within the passband and high rejection in stopband. This will find its applications in receivers and transmitters to suppress spurious emission and harmonics. It has repeatable performance across production lots and consistent performance across temperature.

Key Features

Feature	Advantages
Low passband insertion loss	Suitable for high performance application
Fast roll-off	Provides very good adjacent band rejection
Connectorized package	The connectorized package is easy to interface with other devices and well suited for test setups
Good VSWR	Provides good interface when used with other devices.

Mini-Circuits

ISO 9001 ISO 14001 AS 9100 CERTIFIED

For detailed performance special shopping online see web site

P.O. Box 350166, Brooklyn, New York 11235-0003 (718) 934-4500 Fax (718) 332-4661 The Design Engineers Search Engine Provides ACTUAL Data Instantly at minicipality.com

Low Pass Filter

50 Ω DC to 288 MHz

ZX75LP-288+



CASE STYLE: KE1467

Connectors	Model	Price	Qty.
SMA-M\F	ZX75LP-288-S+	\$49.95 ea.	(1-9)

Electrical Specifications at 25°C

Electrical opcompations at 25 c							
Pa	rameter	F#	Frequency (MHz)	Min.	Тур.	Max.	Unit
	Insertion Loss	DC-F1	DC-288	_	1.1	2.0	dB
Pass Band	Freq. Cut-Off	F2	312	_	3.0	_	dB
	VSWR	DC-F1	DC-288	_	1.3	1.7	:1
Stop Band	Rejection Loss	F3-F4	400-1500	20	30	_	dB
	VSWR	F3-F4	400-1500	_	32	_	-1

Maximum Ratings				
Operating Temperature	-40°C to 85°C			
Storage Temperature	-55°C to 100°C			
RF Power Input	0.5W max.			

Permanent damage may occur if any of these limits are exceeded.

Features

- High rejection
- Low Insertion loss
- · Fast roll-off
- Good VSWR
- Connectorized package

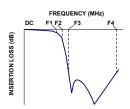
Applications

- Satellite
- Wireless communications
- Receivers / Transmitters

Functional Schematic



Typical Frequency Response

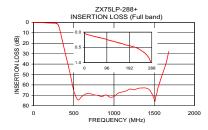


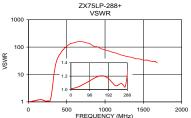
+ RoHS compliant in accordance with EU Directive (2002/95/EC)

The +Suffix has been added in order to identify RoHS Compliance. See our web site for RoHS Compliance methodologies and qualifications.

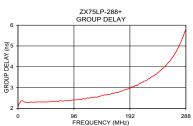
Typical Performance Data at 25°C

Frequency (MHz)	Insertion Loss (dB)	VSWR (:1)	Frequency (MHz)	Group Delay (nsec)		
1	0.05	1.01	1	2.14		
20	0.10	1.02	8	2.36		
74	0.20	1.09	22	2.31		
168	0.40	1.20	40	2.30		
272	0.80	1.04	60	2.34		
278	0.88	1.05	82	2.37		
288	1.09	1.23	100	2.41		
298	1.57	1.65	124	2.51		
308	2.66	2.53	146	2.63		
312	3.33	3.11	166	2.74		
320	5.11	4.80	184	2.90		
340	11.26	13.29	194	3.02		
380	24.68	37.77	206	3.14		
400	31.23	49.64	224	3.43		
450	47.55	78.97	238	3.66		
500	65.66	108.58	248	3.91		
550	74.39	133.63	258	4.21		
1000	71.19	78.97	268	4.57		
1250	64.69	48.26	278	5.10		
1500	73.36	33.42	288	5.82		









For detailed performance specs & shopping online see web site

Mini-Circuits

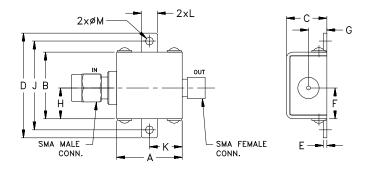
ISO 9001 ISO 14001 AS 9100 CERTIFIED

P.O. Box 350166, Brooklyn, New York 11235-0003 (718) 934-4500 Fax (718) 332-4661 The Design Engineers Search Engine Provides ACTUAL Data Instantly at minicipcuits.com

Coaxial Connections

INPUT	SMA-Male		
OUTPUT	SMA-Female		

Outline Drawing



Outline Dimensions (inch)

Α	В	С	D	E	F	G
0.74	.75	.46	1.18	.04	.349	.21
18.80	19.05	11.68	29.97	1.02	8.86	5.33
Н	J	K	L	M		wt
.349	1.00	.37	.18	.09		grams
8.86	25.40	9.40	4.57	2.29		24.4

For detailed performance spec & shopping online see web site