# **High Pass Filter**

# VHF-1320+

#### 1700 to 5000 MHz $50\Omega$

## **Maximum Ratings**

Operating Temperature	-55°C to 100°C
Storage Temperature	-55°C to 100°C
BF Power Input*	7W max_at 25°C

<sup>\*</sup> Passband rating, derate linearly to 3W at 100°C ambient. Permanent damage may occur if any of these limits are exceeded

### **Features**

- rugged unibody construction, small size
- 7 sections
- temperature stable

**Applications** 

• sub-harmonic rejection

• transmitters/receivers

- · excellent power handling, 7W
- low cost

lab use

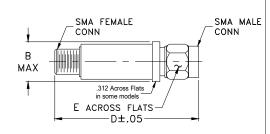
### CASE STYLE: FF704

Connectors	Model	Price	Qty.
SMA	VHF-1320+	\$24.95 ea.	(1-9)

### +RoHS Compliant

The +Suffix identifies RoHS Compliance. See our web site for RoHS Compliance methodologies and qualifications

# **Outline Drawing**



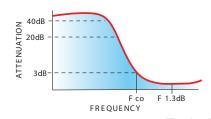
# Outline Dimensions (inch)

wt	Ε	D	В
grams	.312	1.43	.410
10.0	7 92	36.32	10 41

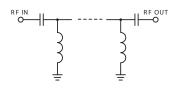
# Electrical Specifications (T<sub>AMB</sub>=25°C)

(MI	BAND Hz)	fco, MHz Nom.	PASSBAND (MHz)		VSWR (:1) Typ.		NO. OF SECTIONS
Mi	in.	(loss 3 dB)	(loss < 1.3 dB)	(loss < 2 dB)		Frequency (MHz)	
(loss > 40 dB)	(loss > 20 dB)	Тур.	Max.	Typ.	Stopband	1.5:1	
880	1060	1320	1700-3800	1400-5000	20:1	1700-3700	7

# typical frequency response



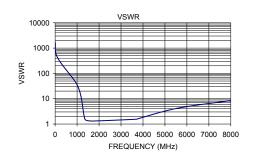
# electrical schematic



# **Typical Performance Data**

Frequency (MHz)	Insertion Loss (dB)	VSWR (:1)
1	94.16	1737.18
100	69.22	434.30
880	51.00	52.65
1060	26.59	27.16
1180	13.65	12.01
1260	6.27	4.50
1320	2.92	2.07
1400	1.55	1.43
1700	0.76	1.31
3700	0.52	1.55
3800	0.62	1.65
3800 5000 6000 8000	0.62 1.78 3.03 5.29	1.65 3.25 4.89 8.43





A. Performance and quality attributes and conditions not expressly stated in this specification document are intended to be excluded and do not form a part of this specification document.

B. Electrical specifications and performance data contained in this specification document are based on Mini-Circuit's applicable established test performance criteria and measurement instructions.

C. The parts covered by this specification document are subject to Mini-Circuits standard limited warranty and terms and conditions (collectively, "Standard Terms"); Purchasers of this part are entitled to the rights and benefits contained therein. For a full statement of the Standard Terms and the exclusive rights and remedies thereunder, please visit Mini-Circuits' website at www.minicircuits.com/MCLStore/terms.jsp